
# Hybrid Combiner 4:4 1710 – 2170 MHz 4 x 60 W



- Designed for the decoupled combining of 4 transmitter or receiver signals and distributing these signals equally onto 4 antenna outputs
- Suitable for indoor or outdoor applications
- · Wall or mast mounting
- DC by-pass between all ports
- External DC stop available as an accessory



# Outputs 1 2 3 4 3-dB Coupler 3-dB Coupler 1 2 3 4 Inputs

# **Technical Data**

Type No.	782 10532
Frequency range	1710 – 2170 MHz
Insertion Loss Input 14 ↔ Output 14	0.5 dB ±0.2 dB
Power distribution loss (excluding insertion loss) Input 14 ↔ Output 14	6 ±0.75 dB
Isolation Input 14 ↔ Input 14 Output 14 ↔ Output 14	> 22 dB* > 22 dB*
VSWR (all ports)	< 1.25
Impedance	50 Ω
Input power	< 60 W at each port
Intermodulation products	<-160 dBc (3 <sup>rd</sup> order; with 2 x 20 W)
Temperature range	−40 +60 °C
Connectors	7-16 female (long neck)
Application	Indoor or outdoor (IP 66)
DC/AISG transparency	By-pass between all ports (max. 2500 mA) External DC stop available as an accessory
Mounting	Wall mounting: With 4 screws (max. 8 mm diameter) Mast mounting: With additional clamp set
Weight	4.4 kg
Packing size	357 x 312 x 189 mm
Dimensions (w x h x d)	271 x 262 x 89.5 mm (including connectors and mounting brackets)

 $<sup>^{\</sup>star}$  Valid if all ports are terminated with 50- $\!\Omega$  loads

## Note:

The use of fewer than 4 inputs or outputs is possible. Any unused input ports have to be terminated with low-power 50-Ohm loads (e.g. Kathrein type 784 10367), unused output ports have to be terminated with high-power 50-Ohm loads (e.g. Kathrein low-intermodulation type 782 10474).

936.3327/a Subject to alteration.

**782 10532** Page 1 of 2

# 936.3327/a Subject to alteration

# **Hybrid Combiner 4:4** 1710 - 2170 MHz 4 x 60 W

# KATHREIN Antennen · Electronic

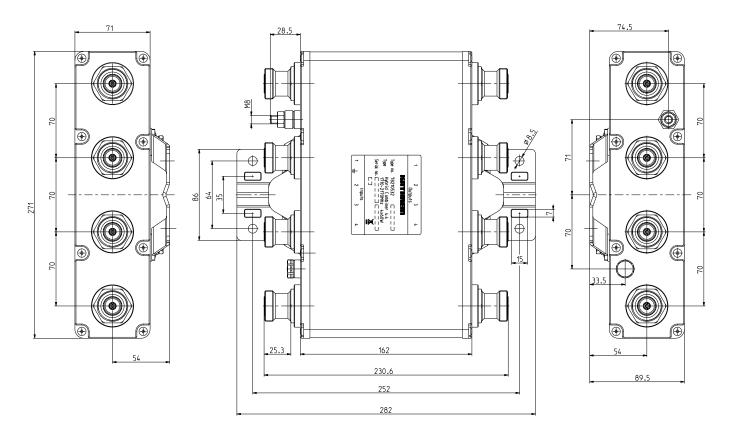
## Accessories (order separately)

Type No.	Clamp set suitable for mast diameter of
734 360	34 – 60 mm
734 361	60 – 80 mm
734 362	80 – 100 mm
734 363	100 – 120 mm
734 364	120 – 140 mm
734 365	45 – 125 mm

Type No.	Description
793 301	DC stop







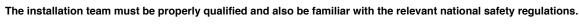
# Please note:

As a result of more stringent legal regulations and judgements regarding product liability, we are obliged to point out certain risks that may arise when products are used under extraordinary operating conditions.

Extraordinary operating conditions, such as heavy icing or exceptional dynamic stress (e.g. strain caused by oscillating support structures), may result in the breakage of a mast mounted device or even cause it to fall to the ground.

These facts must be considered during the site planning process.

The Hybrid Combiner is designed to operate under the environmental conditions as described in ETS 300 019-1-4 class 4.1E and have passed environmental tests as recommended in ETS 300 019-2-4.



The details given in our data sheets have to be followed carefully when installing the combiner and accessories. The limits for the coupling torque of RF connectors, recommended by the connector manufacturers must be obeyed. Any previous datasheet issues have now become invalid.

